Royal Borough of Greenwich

FOI and **EIR** Performance report

2019 Calendar Year

Overall FOIs and EIRs for 2019		
Number received Percentage completed within statutory deadline ICO Statutory performation requirement		ICO Statutory performance requirement
1,865 90% 90%		90%

2017	2018	2019
1,796	1,945	1,865
90%	90%	90%

BY REQUEST TYPE

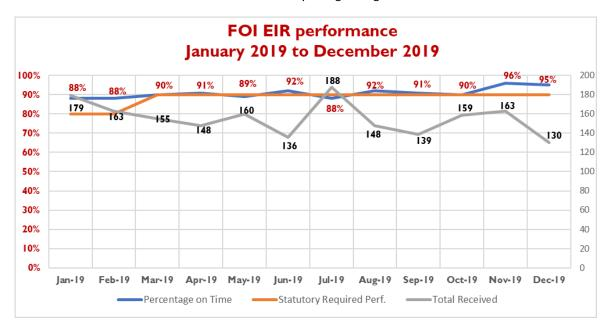
EIR Requests in 2019			
No. received No. on time Percentage			
150 139 93%		93%	

FOI Requests in 2019		
No. received	d No. on time Percentage	
1,715	1,548	90%

BY DEPARTMENT

Directorate	No. of allocated FOI/EIR requests	Percentage completed within statutory deadline
Children's Services	343	92%
Communities & Environment*	404	97%
Finance and Legal Services*	320	87%
GS Plus	8	100%
Health and Adults	231	97%
Housing & Safer Communities	456	84%
Regeneration, Enterprise & Skills	399	95%

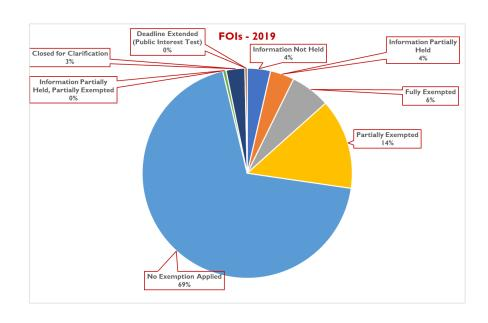
Note that the total above adds up to more than the number received due to multiple departments being jointly assigned to some FOIs/EIRs, and also due to the different reporting arrangements for the Finance directorate.



FOI Status report

In line with the ICO's requirements, we have produced the FOI Status report, as set out below for the 2019 calendar year, recording the instances in which information has either been held, partially held or not held, and where information has been either fully or partially exempted. The categories referred to in the table have been prescribed by the ICO and as such don't cover the total number of FOI requests received.

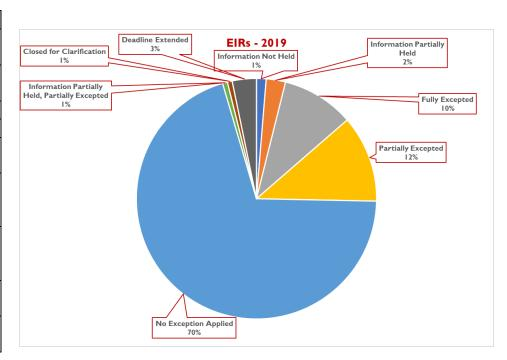
Category	Number
Information Not Held	61
Information Partially Held	63
Fully Exempted	104
Partially Exempted	237
No Exemption Applied	1,174
Information Partially Held, Partially Exempted	9
Information Partially Held, Fully Exempted	0
Closed for Clarification	49
Deadline Extended (Public Interest Test)	6



EIR Status report

In line with the ICO's requirements, we have produced the EIR Status report, as set out below for the 2019 calendar year, recording the instances in which information has either been held, partially held or not held, and where information has been either fully or partially excepted.

Category	Number
Information Not	2
Held	2
Information	4
Partially Held	7
Fully Excepted	15
Partially Excepted	18
No Exception	108
Applied	106
Information	
Partially Held,	1
Partially Excepted	
Information	
Partially Held,	0
Fully Excepted	
Closed for	1
Clarification	•
Deadline	5
Extended	,



FOI Internal Review report

In line with the ICO's requirements, we have produced the report on FOI Internal Reviews for the 2019 calendar year, recording the instances in which our Internal Reviews either upheld, partially upheld or overturned our original FOI response. I.e. where an Internal review response is recorded as upheld, the Council is stating that its' original response was correct.

REASONS FOR	UPHELD	PARTIALLY UPHELD	NOT UPHELD
INTERNAL REVIEW	No.	No.	No.
Non- Disclosure (Exemption)	15	4	4
Insufficient Information	7	7	2
Multiple reasons	3	0	I
Lateness	0	0	0
TOTALS	25	11	7

TOTAL FOI INTERNAL	42
REVIEWS FOR 2019	43

EIR Internal Review report

In line with the ICO's requirements, we have produced the report on EIR Internal Reviews for the 2019 calendar year, recording the instances in which our Internal Reviews either upheld, partially upheld or overturned our original EIR response. I.e. where an Internal review response is recorded as upheld, the Council is stating that its' original response was correct.

REASONS FOR	UPHELD	PARTIALLY UPHELD	NOT UPHELD
INTERNAL REVIEW	No.	No.	No.
Non- Disclosure (Exemption)	8	0	0
Insufficient Information	I	-	0
Multiple reasons	0	0	1
Lateness	0	0	0
TOTALS	9	I	I

TOTAL EIR INTERNAL	11
REVIEWS FOR 2019	11